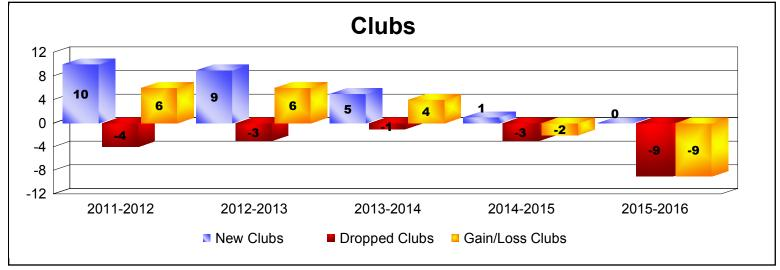
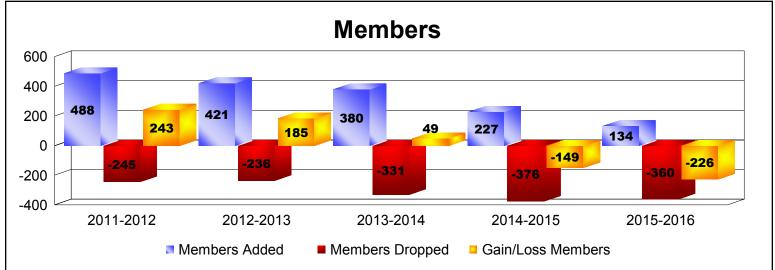
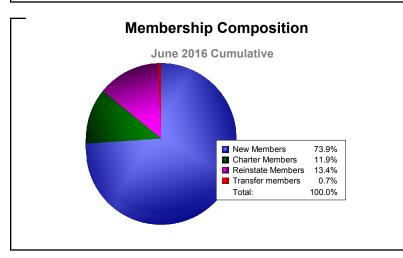
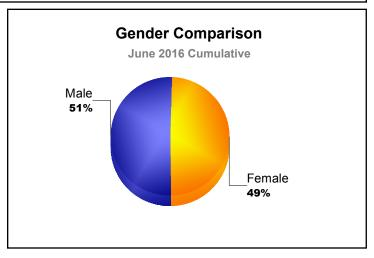
District 301 B1 As of June 2016 Cumulative

Year	New Clubs	Dropped Clubs	Gain/ Loss Clubs	New Members	Charter Members	Reinstate Members	Transfer Members	Total Member Added	Total Members Dropped	Gain/ Loss Members
2011-2012	10	-4	6	176	241	68	3	488	-245	243
2012-2013	9	-3	6	170	188	62	1	421	-236	185
2013-2014	5	-1	4	200	151	28	1	380	-331	49
2014-2015	1	-3	-2	166	37	3	21	227	-376	-149
2015-2016	0	-9	-9	99	16	18	1	134	-360	-226
Average	5	-4	1	162	127	36	5	330	-310	20









MBR0065 Page 1 of 1 9/15/2016 10:44:38AM